FEED FEATURES

- Formulated feed to meet all requirements of vitamins, minerals and ω -3 fatty acids to enhance fish immunity and survival rate.
- Sinking extruded feed for good water stability, easy feed catching and water pollution avoidance.
- Convenient for feeding, saving time and labor.
- Excellent attractant, perfect replacement for trash fish.

FEED INGREDIENTS

High quality fish meal, Soybean meal, Wheat flour, Krill meal, Lecithin, Fish oil, Vitamins and Minerals.

FEED DATA AND PROXIMATE ANALYSIS

Code	G501	G502	G503	G504	G505	G506	G507	G508	G509
Moisture (%), max	11	11	11	11	11	11	11	11	11
Crude protein (%), min	46	46	46	44	44	43	43	43	43
Crude fat (%), min	10	10	10	10	10	10	10	10	10
Ash (%), max	15	15	15	15	15	15	15	15	15
Crude fiber (%), max	3	3	3	3	3	3	3	3	3
Packing (kg)	25	25	25	25	25	25	25	25	25

RECOMMENDED FEEDING GUIDE

Code	G501	G502	G503	G504	G505	G506	G507	G508	G509	
Shape	EXTRUDED PELLET (SINKING)									
Size (mm)	2.0-2.2 x L2.5	4.3-4.7 x L3.0	6.3-6.7 x L3.5	8.3-8.7 x L5.0	9.3-9.7 x L5.0	12.3-12.7 x L5.0	15.8-16.2 x L6.0	19.8-20.2 x L7.0	25.8-26.2 x L8.0	
Fish body weight (g)	5-15	15-30	30-80	80-150	150-300	300-500	500-700	700-1000	>1000	
Daily feeding / biomass	8-10	6-8	4-6	3-4	2-3	2-3	2-3	1-2	1-2	
Daily feeding frequency	2-3	2-3	1-2	1-2	1-2	1-2	1-2	1-2	1-2	


NOTES

The data given above are adjusted according to weather, water temperature, water quality, appetite, body weight and size of fish.













G501


G502

G503







GROUPER FEED (SLOW SINKING)




G504









G505

G506

G507

G508

G509